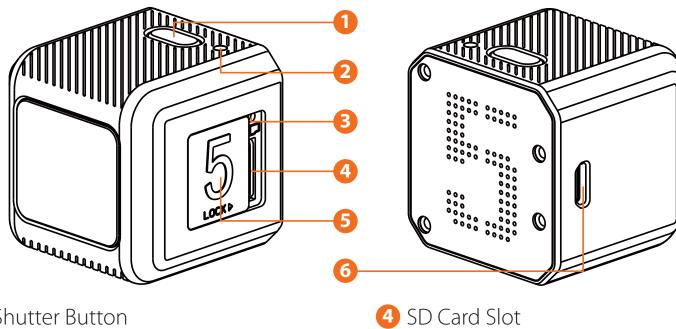


RunCam 5 Orange User Manual

Instruction Diagram



- 1 Shutter Button
- Camera Status Light (LED) 3 Reset Button
- **Charging**
- 5 SD Card Locking Door
- 6 Micro USB Port
- Micro USB port supports DC 5-15V power supply. A DC 5V 1~2A charger is recommended.

seconds.

The Red LED will turn on during charging and turn off when charging is complete. It takes about 2 hours to get fully charged. **Low Battery Warnings** When powered on, if the charge is less than 25%, the Blue LED will continue to flash for 3

Basic Camera Operation

Powering On/Off	 Long press the Shutter button with Green LED on, the camera is under standby mode. 				
Mode Switch	Double-click the Shutter button to cycle through the recording mode (Green LED), setting mode (Blue LED)				
Recording On/Off	• In the recording mode, click the Shutter button to start recording, the green light flashes; click the Shutter button again, the recording stops, the green light stops flashing.				
Parameter Settings	Set in the RunCam App				
Forced Shutdown	Simultaneously press the Shutter button and Reset button.				
Formatting	 In standby mode. Triple-click the Reset button, with a long beep and Green LED blinks three times. 				
Reset	 In standby mode. Long press the Reset button, with three beeps and Blue LED blinks three times. 				

Use brand name memory cards (sold separately) that meet these requirements:

microSD Card

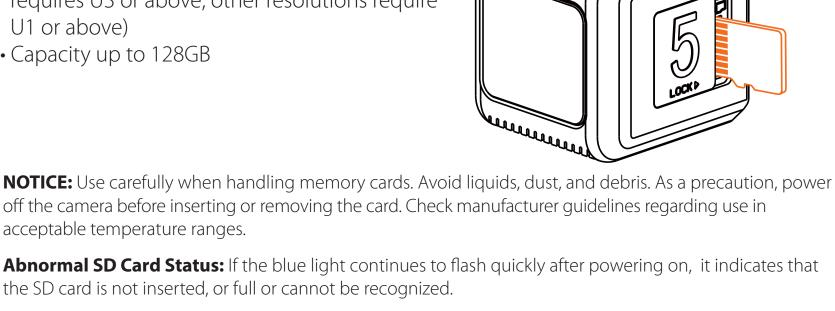
 microSD, microSDHC, or microSDXC • U3 recommended (2.7K50/2.7K60 1080P120 requires U3 or above; other resolutions require

Insert the microSD card as indicated by the icon next to the card slot.

U1 or above) • Capacity up to 128GB

acceptable temperature ranges.

the SD card is not inserted, or full or cannot be recognized.



Codec

Low

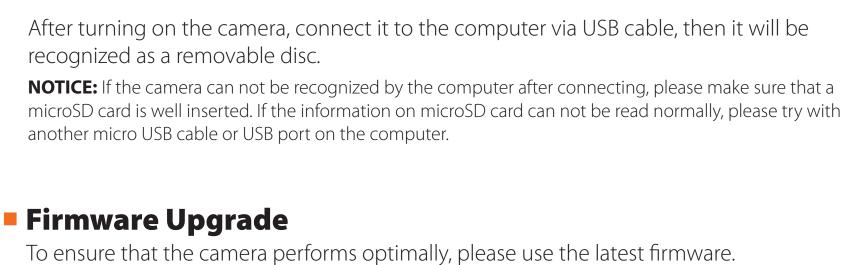
40Mbps

40Mbps

Up to 128G. Samsung's U3 card is recommended

(2.7K50/2.7K60 1080P120 requires

Connection to Computer



Video Bitrate and Codec **Video Quality** Resolution

4K@30fps

2.7K@60fps

High

60Mbps

60Mbps

Update method here: https://runcam.com/download/runcam5or.

	2.7K@50fps	60Mbps 40Mbps		50Mbps	40Mbps	H.264			
	1440P@60fps			30Mbps	20Mbps	11.201			
	1080P@120fps	60Mbps		50Mbps	40Mbps				
	1080P@60fps	45Mbps		30Mbps	22Mbps				
	Parameter								
	Image Sensor			SONY IMX 377 (12MP)					
	Video Resolution		4K@30fps/2.7K@60fps/2.7K@50fps/ 1080P@120fps/1080P@60fps/1440P@60fps						
	Field of View (FOV)			145°					
	Video File Format			MP4					
ı									

Support

Micro USB

Medium

50Mbps

50Mbps

Communication Interface

TV-OUT

U3 or above; other solutions require U1 or above) microSD Card supported Please make sure that the file format of the SD card is FAT32, otherwise, it will easily cause errors. WiFi Nonsupport Shutter Auto 1/30 1/60 1/120 1/240 Auto/100/200/400/800/1600/3200 ISO **USB Power Input** DC 5-15V **Battery Capacity** 900mAh

Max 620mA @5V

56g (with battery)

38*38*36mm

Net Weight

Power Consumption

Dimension

Technical Support Please visit: https://support.runcam.com